NCBI Webinars

# Human Genes, Variation, and Medical Genetics Resources

Peter Cooper <a href="mailto:peter.cooper@nih.gov">peter.cooper@nih.gov</a>

06/06/2016









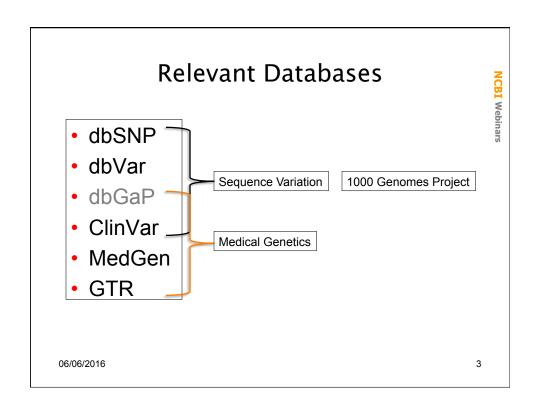
1

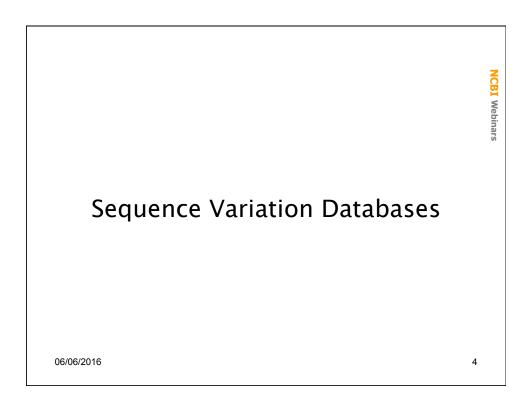
## **Topics**

- Variation Resources / Databases
- Medical Genetics Resources
- · Web access to data
  - Using Entrez
  - Linking from Gene
  - Other tools and browsers
- Live Searches

06/06/2016

2





#### **NCBI** Variation Databases

- dbSNP small scale variants
  - Submitted (ss) and reference (rs)
- dbVar large scale variants
  - variant calls (ssv) and regions (sv)
  - no reference variants
- ClinVar variant phenotype assertions
  - Phenotypic assertions about small and large scale variants
  - Submitted from a large number of sources
- dbGaP phenotype genotype association studies
  - genome-wide association studies, medical sequencing, molecular diagnostic assays
  - Controlled access to individual level data

06/06/2016

#### NCBI's SNP Database

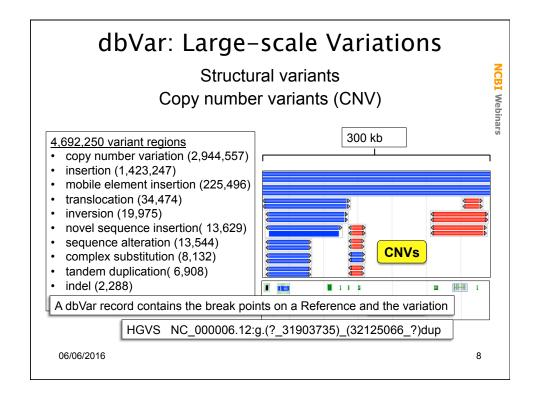
- Small Scale variations (< 50 bp)</li>
- Rare variants and common polymorphisms
  - Single Nucleotide Variations (SNVs)
  - Simple repeats
  - Insertion-Deletion variations
- Primary records (submitted SNP) and derivative (RefSNP)
  - 165 million human RefSNPs (nonredundant)

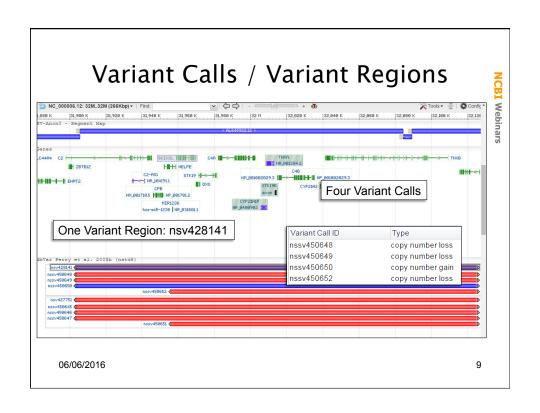
06/06/2016

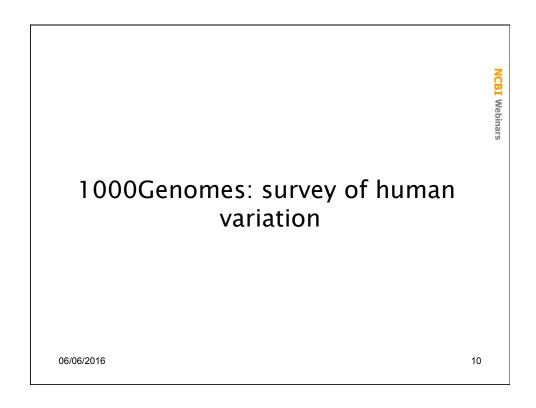
NCBI Webinars

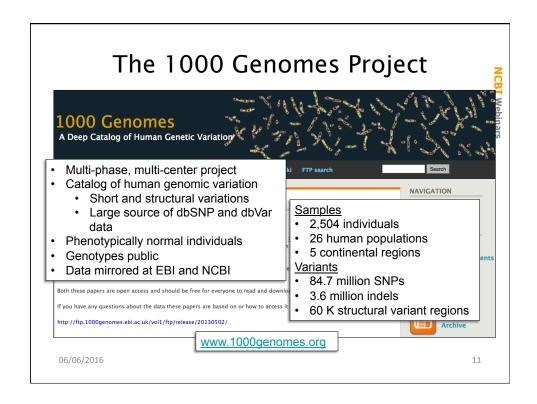
NCBI Webina

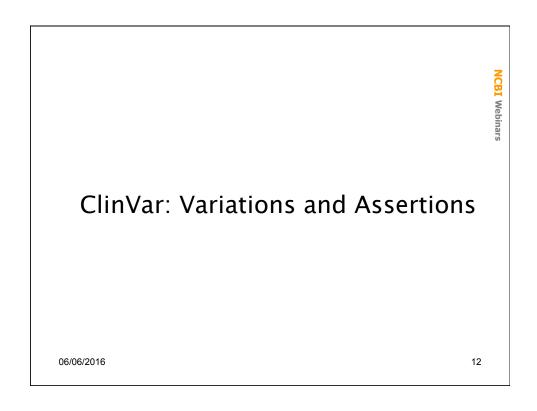
#### Placing on Reference Sequences **NCBI** Webinars rs429358 [Homo sapiens] GCTGGGCGCGGACATGGAGGACGTG[C/T]GCGGCCGCCTGGTGCAGTACCGCGG Chromosome: 19:44908684 APOE (GeneView) Gene: Functional Consequence: missense Allele Origin: T(germline)/C(germline) Clinical significance: Pathogenic by 1000G,by 2hit 2allele,by cluster,by frequency,by hapmap Validated: Global MAF: C=0.1506/754 HGVS: NC 000019.10:g.44908684T>C, NC 000019.9:g.45411941T>C, NG 007084.2:g.7903T>C, NM\_000041.3:c.388T>C. NM\_001302688.1:c.466T>C. NM\_001302689.1:c.388T>C, HGVS - NM\_000041.3:c.388T>C NP\_000032.1:p.Cys130Arg, A SNP record essentially consists of positions on Reference sequences and the variation Clinical significance allele origin from submitter and ClinVar Validated by dbSNP Global MAF provided from 1000Genomes 06/06/2016

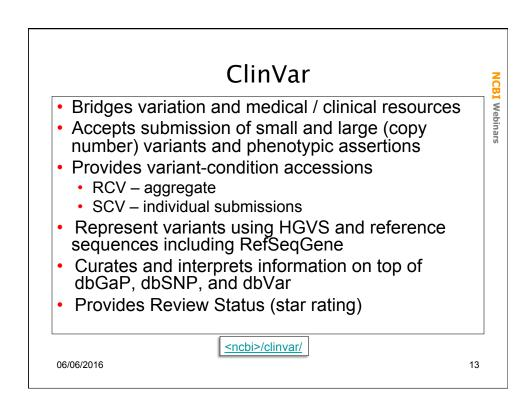


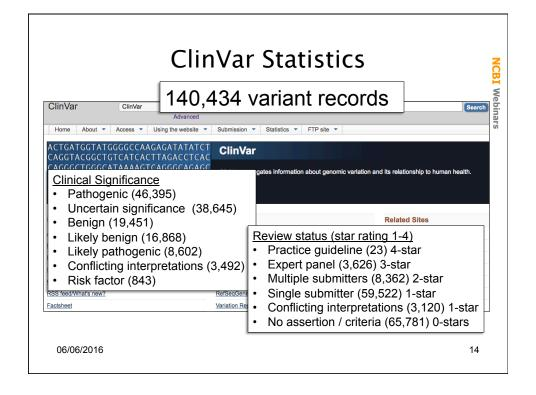


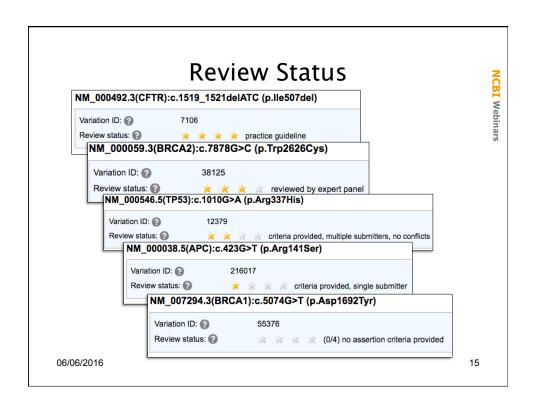


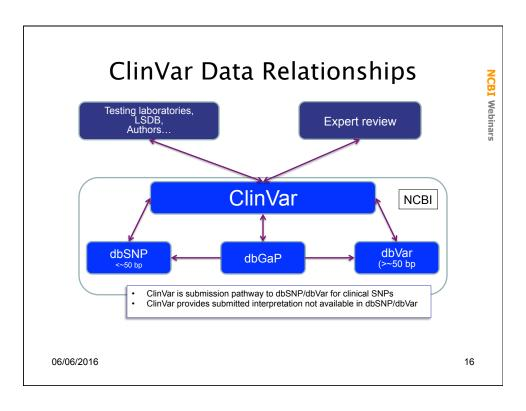












**NCBI** Webinars

### **Medical Genetics Resources**

06/06/2016

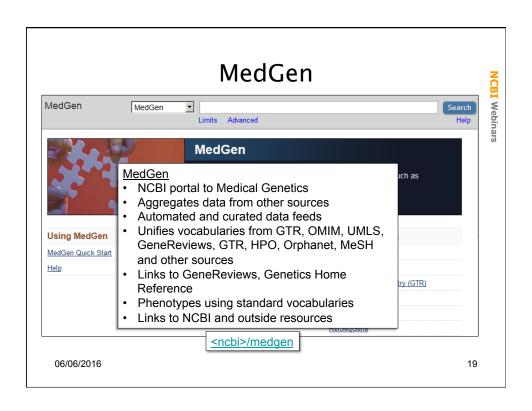
### **Medical Genetics Resources**

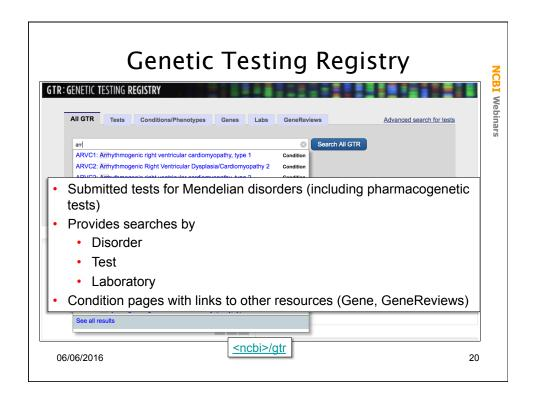
MedGen

- Human disorders and other phenotypes having a genetic component
- Provides several controlled vocabularies of phenotypic terms
- Online Mendelian Inheritance in Man (OMIM)
  - Now at www.omim.org
  - Still searchable at NCBI
  - Articles about human disease genes, phenotypes, and selected variants
- The Genetic Testing Registry
  - Submitted genetic tests with purpose, methodology, validity, utility, lab contacts and credentials

06/06/2016

NORT





# The Database of Genotypes and Phenotypes

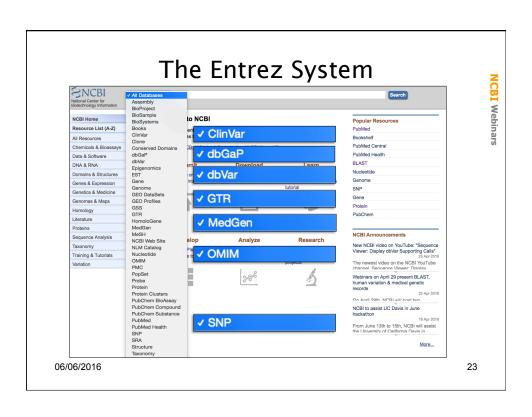
- Human phenotype data and related individual-level molecular data / genotypes
- Data for more than than 1 million individuals across 645 studies
- · Information about studies
  - individual level molecular and phenotype data
  - analysis results
  - medical images
  - general information about the study,
  - research protocols
  - questionnaires
- Molecular data types
  - Genotypes
  - Expression
  - Genomic Sequence
  - Epigenomic data
  - Somatic mutation
  - Microbiome
- Individual level data requires Controlled Access application and approval https://dbgap.ncbi.nlm.nih.gov/aa/dbgap\_request\_process.pdf

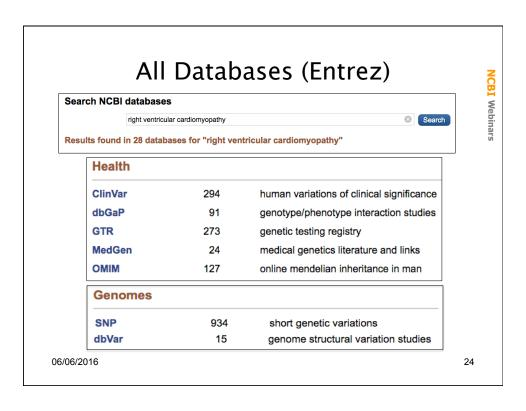
06/06/2016

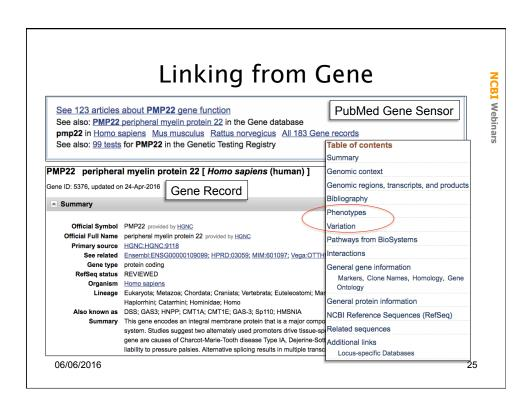
NCBI Webina


## **Accessing Variation Data**

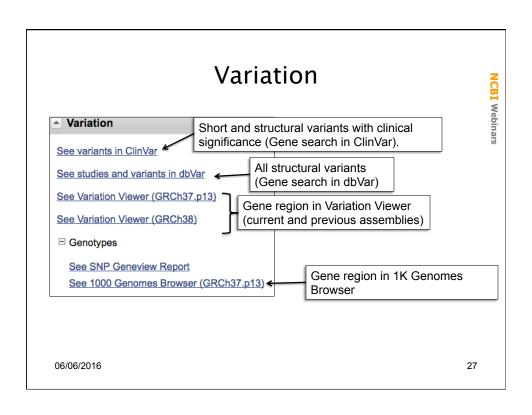
06/06/2016 22

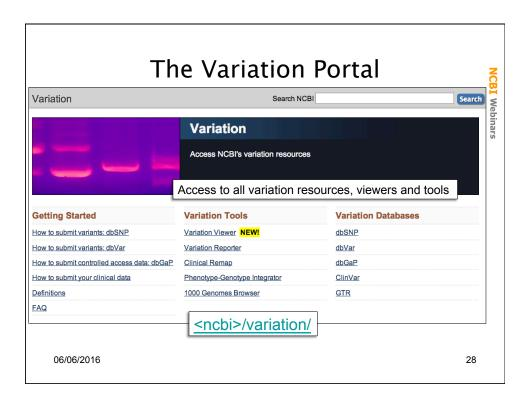


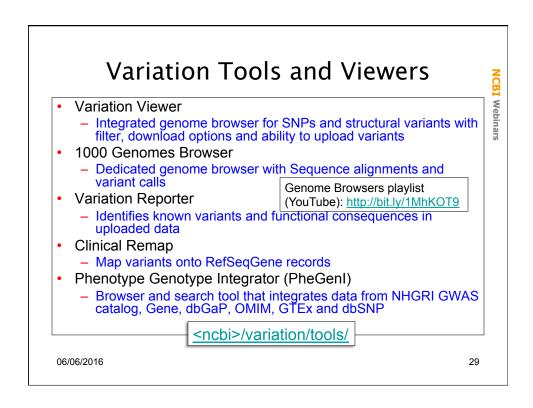


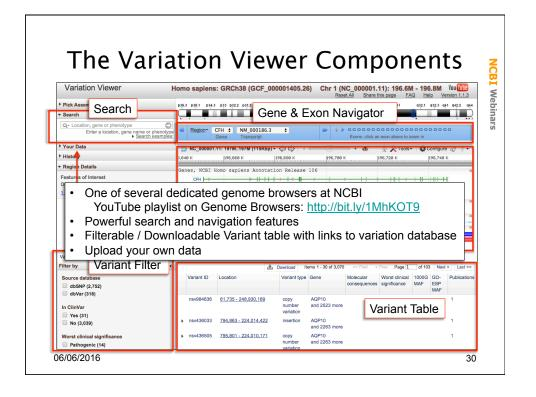


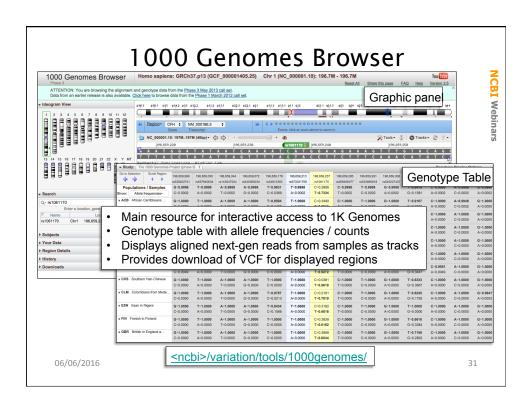


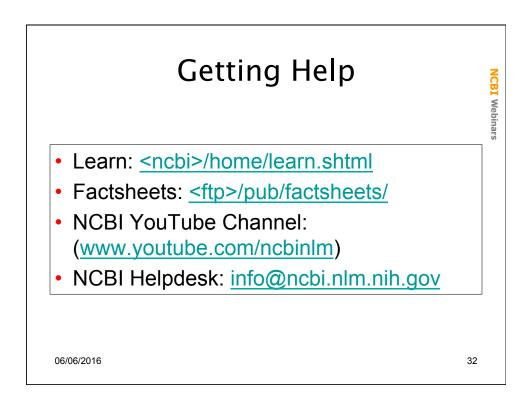












# Live Demonstrations

BL Webina

www.ncbi.nlm.nih.gov

06/06/2016 33